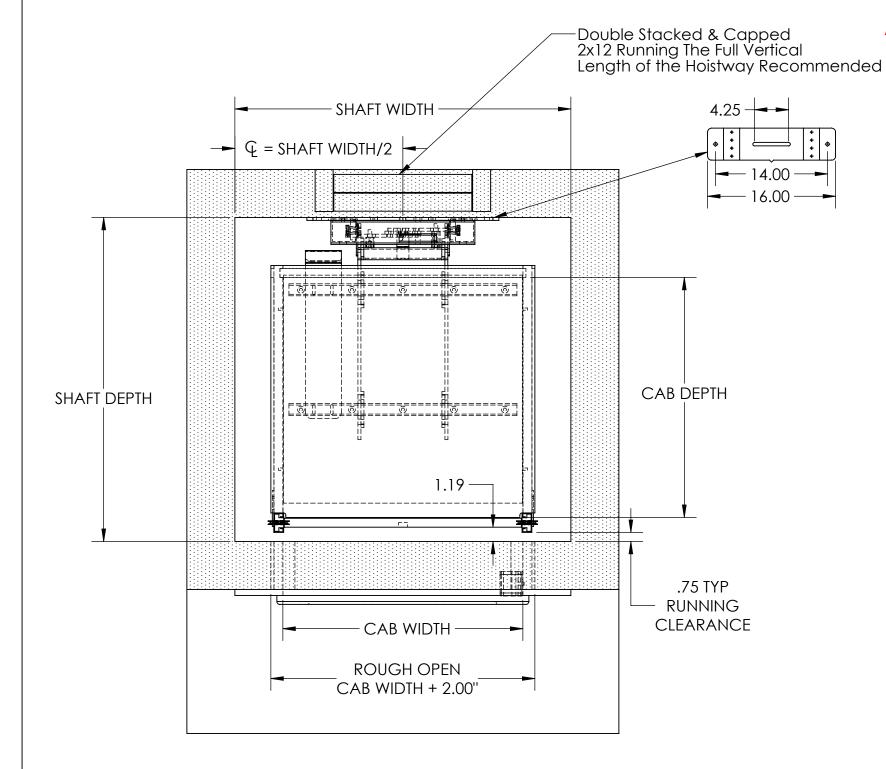
ALL DIMENSIONS ARE CLEAR INSIDE TO FINISHED DRYWALL



CAB WIDTH	MIN SHAFT WIDTH	CAB DEPTH	CRITICAL SHAFT DEPTH
14"	24"	14"	21"-22"
15"	24"	15"	22"-23"
16"	24"	16"	23"-24"
17"	25"	17"	24"-25"
18"	26"	18"	25"-26"
19"	26" 27"	19"	26"-27"
*20"	28"	*20"	27"-28"
21"	29"	21"	28"-29"
22"	30"	22"	29"-30"
23"	31"	23"	30"-31"
*24"	32"	*24"	31"-32"
SIZES OVE	R 24" REQUIRE 30	OLB OVERSIZED	UPCHARGE
25"	33"	25"	32"-33"
26"	34"	26"	33"-34"
27"	35"	26" 27"	34"-35"
28"	36"	28"	35"-36"
29"	37"	29"	36"-37"
*30"	38"	*30"	37"-38"
CAB HI	EIGHTS AVAILA	ABLE IN 30.00"	•

STRONGLY RECOMMEND LEAVING FRONT OF HOISTWAY OPEN AT BOTTOM FLOOR FOR INSTALLATION.

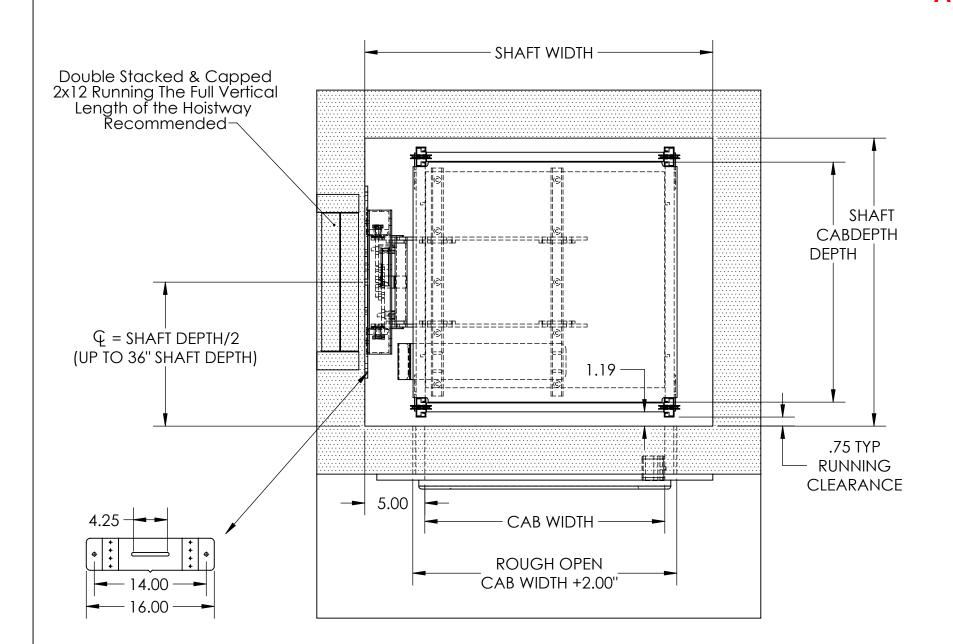
ACCESS HATCH RECOMMENDED AT MOTOR LOCATION / MOTOR LOCATION RECOMMENDED AT BOTTOM (TOP OPTIONAL).

SHAFT CONTRUCTION TO MEET ALL LOCAL JURISDICTION REQUIREMENTS.



MODEL	QS-200 / QSC-300 DUMBWAITER		DRAWN KSB	2-11-19	PROJECT NAME	
CAPACITY	200 LBS STANDARD / 300LBS OVERSIZE PACKAGE OPTIONAL	do not scale drawing	PROPRIETARY AND CO		PROJECT LOCATION	
SPEED	32 FPM (Nominal)		TROFRIEIANT AND CO	MIDEMIAL		
DRIVE	CHAIN DRIVE GEAR MOTOR	APPROVAL STATUS:	THE INFORMATION CO			
OPERATION	AUTOMATIC OPERATION, MANUAL DOORS	APPROVED APPROVED AS NOTED	PROPERTY OF AMERIG	LIDE.	Generic	
ELECTRICAL REQUIREMENTS	REQUIRES A DEDICATED CIRCUIT, 120VAC, 15AMP OUTLET WITHIN SIGHT OF THE MOTOR.	REVISE AND RESUBMIT	AS A WHOLE WITHOUT WRITTEN PERMISSION C	THE	SIZE DWG. NO.	REV.
CODE	AMSE 17.1.7	SIGNATURE	TROTIIBITED.		SCALE 1:16	SHEET 1 OF 4

ALL DIMENSIONS ARE CLEAR INSIDE TO FINISHED DRYWALL



SIDE RAIL CONFIGURATION CHART								
CAB WIDTH	SHAFT	CAB DEPTH	MINIMUM FRONT ONLY SHAFT DEPTH	CRITICAL PASS THRU SHAFT DEPTH				
14"	24"	-	-	-				
15"	24"	-	-	-				
16" 17"	24"	-	-	-				
17"	25"	17"	22"	21"				
18"	25" 26" 27"	18"	23"	22"				
19"	27"	19"	24" 25" 26" 27"	23" 24" 25" 26" 27"				
*20"	28"	*20"	25"	24"				
21"	29"	21"	26"	25"				
22"	30"	22"	27"	26"				
23"	31"	22" 23"	28"	27"				
22" 23" *24"	32"	*24"	29"	28"				
	OVER 24 "	REQUIRE 300	LB OVERSIZED	UPCHARGE				
25"	33"	25"	30"	29"				
26"	34"	26"	31"	30"				
27" 28" 29"	35" 36" 37"	27"	32" 33" 34"	31"				
28"	36"	28" 29"	33"	32"				
29"	37"	29"	34"	33"				
*30"	38"	*30"	35"	32" 33" 34"				
C	AB HEIG	HTS AVAILA	BLE IN 30.00" &					
		*STANDAI	RD SIZES					

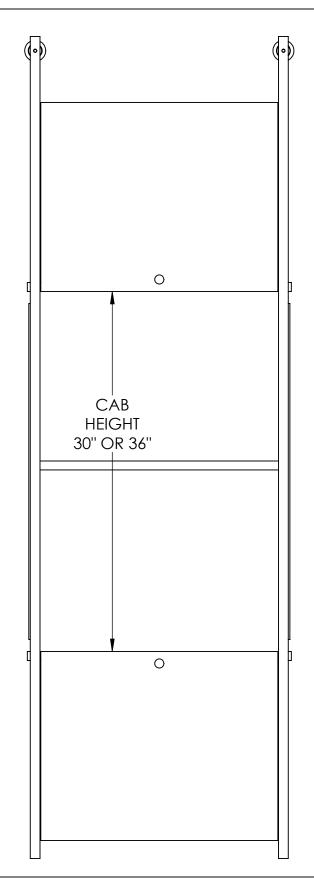
STRONGLY RECOMMEND LEAVING FRONT OF HOISTWAY OPEN AT BOTTOM FLOOR FOR INSTALLATION.

ACCESS HATCH RECOMMENDED AT MOTOR LOCATION / MOTOR LOCATION RECOMMENDED AT BOTTOM (TOP OPTIONAL).

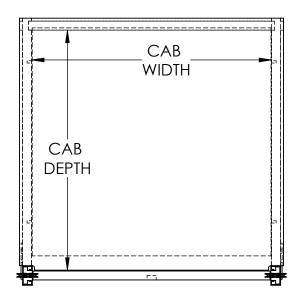
SHAFT CONTRUCTION TO MEET ALL LOCAL JURISDICTION REQUIREMENTS.



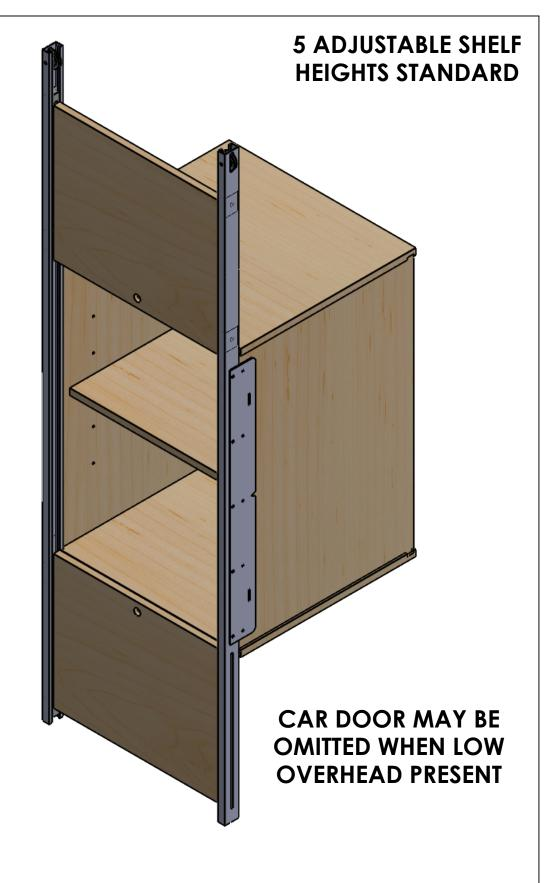
MODEL	QS-200 / QSC-300 DUMBWAITER			DRAWN	KSB	2-1		I KOJECI IVAME		
CAPACITY	200 LBS STANDARD / 300LBS OVERSIZE PACKAGE OPTIONAL]	DO NOT SCALE DRAWING		TARY AND C	1 = :		PROJECT LOCATION		
SPEED	32 FPM (Nominal)			I KOT KIL	IAKI AND C	ONTIDEN	IIAL			
DRIVE	CHAIN DRIVE GEAR MOTOR	APP	ROVAL STATUS:		DRMATION C		DIN	COMMENTS:		
OPERATION AUTOMATIC OPERATION, MANUAL DOORS] '	APPROVED AS NOTED	PROPERTY (PERTY OF AMERIGLIDE. Y REPRODUCTION IN PART OR		Generic		
ELECTRICAL REQUIREMENTS	REQUIRES A DEDICATED CIRCUIT, 120VAC, 15AMP OUTLET WITHIN SIGHT OF THE MOTOR.	\vdash	REVISE AND RESUBMIT	AS A WH	HOLE WITHOU PERMISSION	UT THE		SIZE DWG. NO.		REV.
CODE	AMSE 17.1.7	SIGN	ATURE	1 KOHIBI	ILD.		5	SCALE 1:16	SHEET 2 OF 4	4



SEE CHART FOR SIZE AVAILABILITY

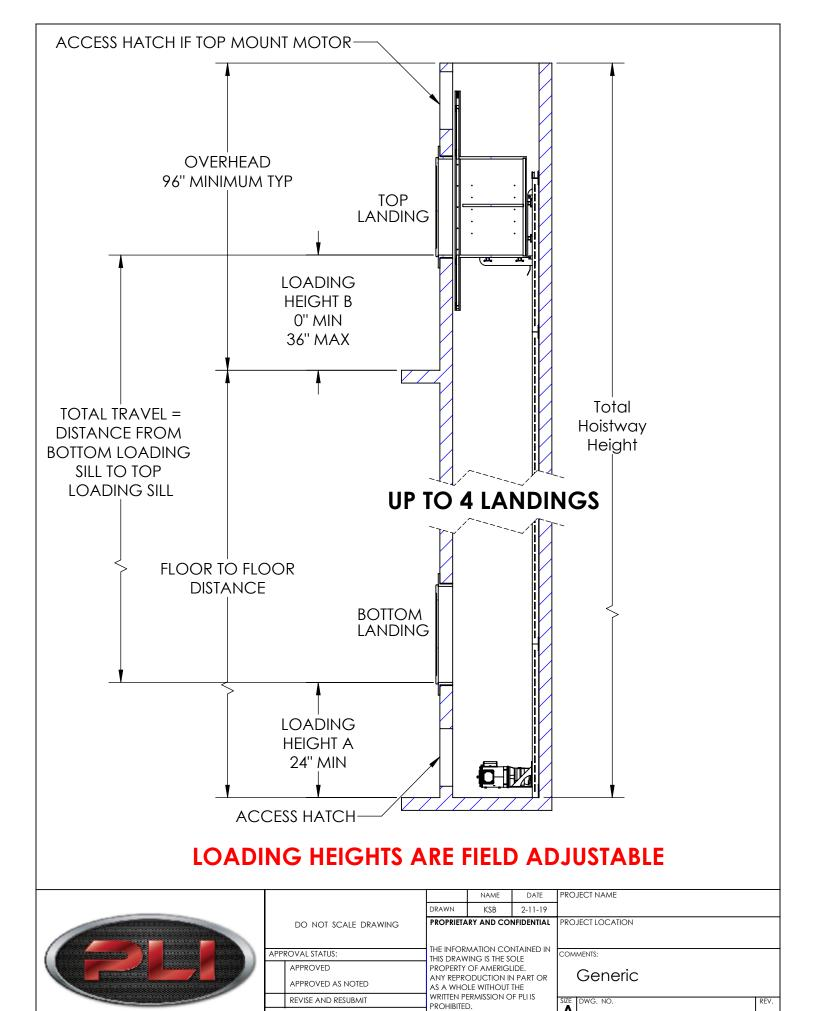


CAB MATERIAL OPTIONS	FINISH			
WHITE LAMINATE	FLAT			
BIRCH/MAPLE VENEER	UNFINISHED OR PREFINISHED			
CHERRY VENEER	UNFINISHED OR PREFINISHED			
MAHOGANY VENEER	UNFINISHED OR PREFINISHED			
OAK VENEER	UNFINISHED OR PREFINISHED			
FOOD GRADE HDPE	WHITE			
STAINLESS STEEL	#4 BRUSHED			
NOTE: STAINLESS AVAILABLE IN STANDARD SIZES ONLY				





			NAME	DATE	PROJECT NAME	
do not scale drawing		DRAWN				
		PROPRIETARY AND CONFIDENTIAL		NFIDENTIAL	PROJECT LOCATION	
APPROVAL STATUS:		THE INFORMATION CONTAINED IN THIS DRAWING IS THE SOLE			COMMENTS:	
	APPROVED		OF AMERIGL		Generic	
	APPROVED AS NOTED		ODUCTION IN PART OR LE WITHOUT THE		Generic	
	REVISE AND RESUBMIT		ermission c	F PLI IS	SIZE DWG. NO.	REV.
SIGNATURE		PROHIBITED.			A	
					SCALE 1:16	SHEET 3 OF 4



A

SHEET 4 OF 4